

MYARCAREERS

Complete an eLearning Course Job Aid

Purpose: Use this job aid to complete an eLearning course to receive credit.

1. After completing an eLearning course, the user clicks **Confirm Completion** and this message appears. This shows the end user did not complete the course.



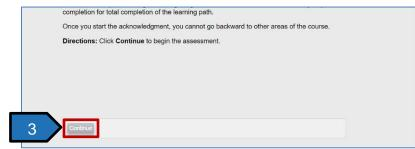
How to Complete an eLearning course

2. The Conclusion page appears at the near the end of the course. Click **Next**.



3. The Course Material Acknowledgement appears. Important: The end user must click Continue. Scroll

down to locate the Continue button.

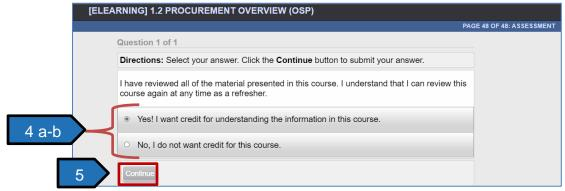




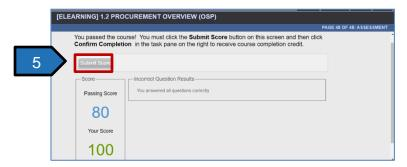
MYARCAREERS

Complete an eLearning Course Job Aid

- 4. Select an answer.
 - a. Select YES! The end user RECEIVES credit for completing the course.
 - b. If NO, then the end user DOES NOT receive any credit for completing the course.
- 5. Click Continue.



6. This screen appears. Click Submit Score.



7. Click Confirm Completion.



8. The end user completes the course and receives credit for completing it.

